10. ¶Çï³ï»ËÝÇÏ³Ï³Ý³ßË³ï³ÝùÝ»ñ

10.1. ÀÝ¹·ñÏí³ÍáõÃÛáõÝÁ: 1999Ã. Ï³ï³ñ³Í·Çï³ï»ËÝÇÏ³Ï³Ý³ßË³ï³ÝùÝ»ñÇ í»ñ³µ»ñÛ³É Ñ³ßí»ï íáõÃÛáõÝ ¿ Ý»ñÏ³Û³óñ»É Ñ³Ýñ³å»ïáõÃÛ³Ý ·Çï³ï»ËÝÇÏ³Ï³Ý, ÏáÝëïñáõÏïáñ³Ï³Ý, Ý³Ë³·Í³Ñ»ï³Ëáõ½³Ï³Ý, ´àÕÐ-³Ï³Ý, ³ñ¹ÛáõÝ³µ»ñ³Ï³Ý Ó»éÝ³ñÏáõÃÛáõÝÝ»ñÇÑ³ßí»ÏßéáõÙ· áñÍáÕ·Çï³Ñ»ï³½áï³Ï³Ý áõÏáÝëïñáõÏïáñ³Ï³Ý 82 Ï³½Ù³Ï»ñåáõÃÛáõÝ (1998Ã.ª 96):

1991-1999ÃÃ. ·Çï³ï»ËÝÇÏ³Ï³Ý³ßË³ï³ÝùÝ»ñ Ï³ï³ñ³Í Ï³½Ù³Ï»ñåáõÃÛáõÝÝ»ñÇ ù³Ý³ÏÁ

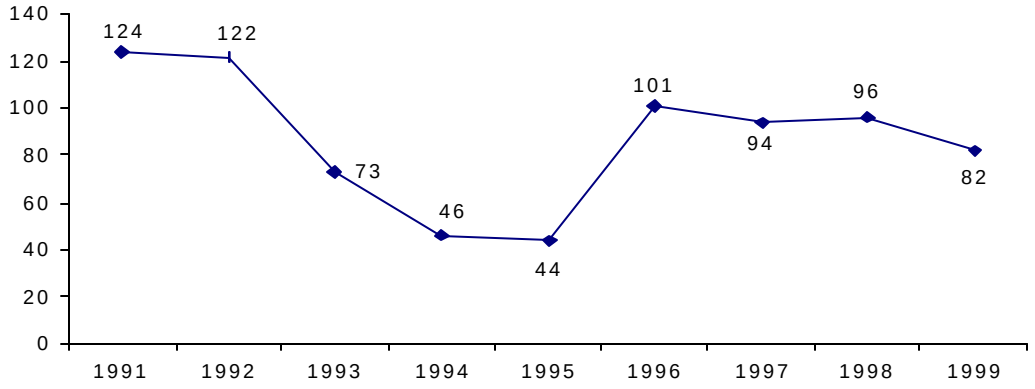

10.2. ¶Çï³ï»ËÝÇÏ³Ï³Ý³ßË³ï³ÝùÝ»ñÝáëï áõÕÕáõÃÛáõÝÝ»ñÇ ¨µÝ³·³í³éÝ»ñÇ: 1999Ã. ·Çï³ï»ËÝÇÏ³Ï³Ý³ßË³ï³ÝùÝ»ñÇ ÁÝ¹Ñ³Ýáõñ Í³í³ÉÁ Ï³½Ù»É¿ 2.2 ÙÉñ¹. ¹ñ³Ù: ¶Çï³ï»ËÝÇÏ³Ï³Ý³ßË³ï³ÝùÝ»ñÇ 62.0%-Á Ï³½Ù»É¿ ·Çï³Ñ»ï³½áï³Ï³Ý³ßË³ï³Ýù-Ý»ñÁ, 31.6%-Áª ·Çï³ï»ËÝÇÏ³Ï³Ý ÙßÏáõÙÝ»ñÁ ¨ 6.4%-Áª ·Çï³ï»ËÝÇÏ³Ï³Ý Í³é³ÛáõÃÛáõÝÝ»ñÁ:

¶Çï³ï»ËÝÇÏ³Ï³Ý³ßË³ï³ÝùÝ»ñÇ Í³í³ÉÝ»ñÝáëï áõÕÕáõÃÛáõÝÝ»ñÇ

ÙÉÝ. ¹ñ³Ù

	ÀÝ¹Ñ³Ýáõñ Í³í³ÉÁ			Î³ï³ñí³Í³ßË³ï³ÝùÝ»ñÇ Í³-í³ÉÁ Ù»Ï Ï³½Ù³Ï»ñåáõÃÛ³Ý Ñ³ßíáí		
	1997	1998	1999	1997	1998	1999
¶Çï³ï»ËÝÇÏ³Ï³Ý³ßË³ï³ÝùÝ»ñ	2061.7	2665.4	2166.4	21.9	27.7	26.4
³Û¹ ÃíáõÙª ·Çï³Ñ»ï³½áï³Ï³Ý	1223.0	1635.5	1342.8	13.0	17.0	16.4
Ý³Ë³·Í³ÏáÝëïñáõÏïáñ³Ï³Ý¨ï»ËÝá-ÉáÇ³Ï³Ý³ßË³ï³ÝùÝ»ñ	163.7	465	551.0	1.7	4.8	6.7
÷áñÓÝ³Ï³Ý ÝÙáõßÝ»ñÇ (³ñï³¹ñ³ÝùÇ) å³ïñ³ëïáõÙ	214.0	219.3	91.2	2.3	2.3	1.1
ßÇÝ³ñ³ñáõÃÛ³Ý Ñ³Ù³ñÝ³Ë³·Í³ÛÇÝ ³ßË³ï³ÝùÝ»ñ	410.1	64.7	43.2	4.4	0.7	0.5
·Çï³ï»ËÝÇÏ³Ï³Ý Í³é³ÛáõÃÛáõÝÝ»ñ	50.9	280.9	138.2	0.5	2.9	1.7

¶Çï³ï»ËÝÇÏ³Ï³Ý ³ßË³ï³ÝùÝ»ñÇ ÁÝ¹Ñ³Ýáõñ Í³í³ÉÇ 41.6%-Á Ï³Ù 900.7 ÙÉÝ. ¹ñ³Ùµ³ÅÇÝ¿ÁÝÏ»É³Ï³¹»ÙÇ³Ï³ÝÏ³½Ù³Ï»ñåáõÃÛáõÝÝ»ñÇÝ, áñáÝóáõÙ Ï»Ýïñá Ý³óí³Í¿ Ñ³ßí»ïáõÏ³½Ù³Ï»ñåáõÃÛáõÝÝ»ñÇ ·Çï³Ï³ÝÝ»ñáõÅÇ 54.8%-Á Ï³Ù3789Ù³ñ¹, ·Çïáõ Ã Ûí³Ý ¹áÏïáñÝ»ñÇ 75%-Á (315 Ù³ñ¹) ¨ ·Çïáõ Ã Ûí³Ý Ã»ÏÝ³ÍáõÝ»ñÇ 65%-Á (1053 Ù³ñ¹):

10.3. Î³¹ñ»ñÁ: ¶Çï³ï»ËÝÇÏ³Ï³Ý ³ßË³ï³ÝùÝ»ñÝ Çñ³Ï³Ý³óñ»É¿6528 Ù³ñ¹, áñáÝó 74.4%-Á Ï³Ù 4856-Áª Ù³ëÝ³·»ï-Ñ»ï³½áïáÕ¿, 13.9%-Á Ï³Ù 908-Áª ûÅ³Ý¹³Ï³ÝÓÝ³Ï³½Ù, 11.7%-Á Ï³Ù 764-Áª³ÛÉ³ÝÓÝ³Ï³½Ù: Ø³ëÝ³·»ï-Ñ»ï³½áïáÕÝ»ñÇ ÁÝ¹Ñ³Ýáõñ Ãí³ù³Ý³ÏÇó 417-Á áõÝ»ó»É¿ ·Çïáõ Ã Ûí³Ý ¹áÏïáñÇ ¨ 1644-Áª ·Çïáõ Ã Ûí³Ý Ã»ÏÝ³ÍáõÇ ·Çï³Ï³Ý ³ëïÇ×³Ý: 1998Ã. Ñ³Ù»Ù³ï 6.6%-áí ³í»É³ó»É¿ ·Çï³ï»ËÝÇÏ³Ï³Ý ³ßË³ï³ÝùÝ»ñÇ Ù»çÝ»ñ·ñ³íí³Í Ù³ëÝ³·»ï-Ñ»ï³½áïáÕÝ»ñÇ Ãí³ù³Ý³ÏÁ: ¶Çï³ï»ËÝÇÏ³Ï³Ý ³ßË³ï³ÝùÝ»ñÁ ·Çï³Ù³ÝÏ³í³ñÅ³Ï³Ý· áñÍáõÝ»áõÃÛ³Ý Ñ»ï»Ý Ñ³Ù³ï»Õ»É 71 Ù³ëÝ³·»ï-Ñ»ï³½áïáÕ:

¶Çï³ï»ËÝÇÏ³Ï³Ý ³ßË³ï³ÝùÝ»ñÝ Çñ³Ï³Ý³óÝáÕ Ù³ëÝ³·»ïÝ»ñÇ ë»é³ï³ñÇù³ÛÇÝ Ï³½ÙÁ

Ù³ñ¹

	ÀÝ¹³-Ù»ÝÁ		ÙÇÝã¨ 30 ï³ñ»Ï³Ý		31-39 ï³ñ»Ï³Ý		40-49 ï³ñ»Ï³Ý		50-59 ï³ñ»Ï³Ý		60 ï³ñ»-Ï³Ý¨ µ³ñÓñ	
	1998	1999	1998	1999	1998	1999	1998	1999	1998	1999	1998	1999
¶Çï³ï»ËÝÇÏ³Ï³Ý ³ßË³-ï³ÝùÝ»ñ Ï³ï³ñáÕÝ»ñÁ	6125	6528	553	675	1024	1079	1824	1757	1626	1603	1098	1414
Ýñ³ÝóÇóª												
·Çïáõ Ã Ûí³Ý ¹áÏïáñÝ»ñ	513	417	0	2	10	7	77	44	153	101	273	263
³Ûº ÃíáõÙª Ï³Ý³Ûù	77	78	0	0	0	0	11	12	22	23	44	43
·Çïáõ Ã ÛáõÝÝ»ñÇ Ã»ÏÝ³ÍáõÝ»ñ	2101	1644	53	38	266	168	581	495	679	486	522	457
³Ûº Ãíáõ Ù ª Ï³Ý³Ûù	784	617	16	6	77	65	229	192	288	189	174	165

ì»ñçÇÝ ï³ñÇÝ»ñÇÝ ·Çï³ï»ËÝÇÏ³Ï³Ý ³ßË³ï³ÝùÝ»ñ Ï³ï³ñáÕÝ»ñÇ Ãí³ù³Ý³ÏÇ ¹ÇÝ³ÙÇÏ³Ý µÝáõÃ³·ñíáõÙ¿ Ñ»ï¨Ûº É óáõó³ÝÇßÝ»ñáí.

¶Çï³Ñ»ï³½áï³Ï³Ý ³ßË³ï³ÝùÝ»ñ ¯ Ñ»ï³½áïáõÃÛáõÝÝ»ñ Ï³ï³ñáÕÝ»ñÇ Ãí³ù³Ý³ÏÁ, Ñ³½. Ù³ñ¹

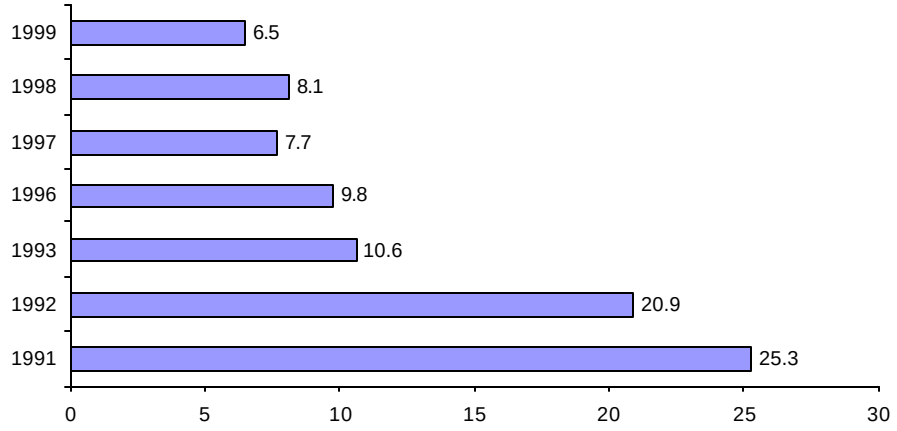

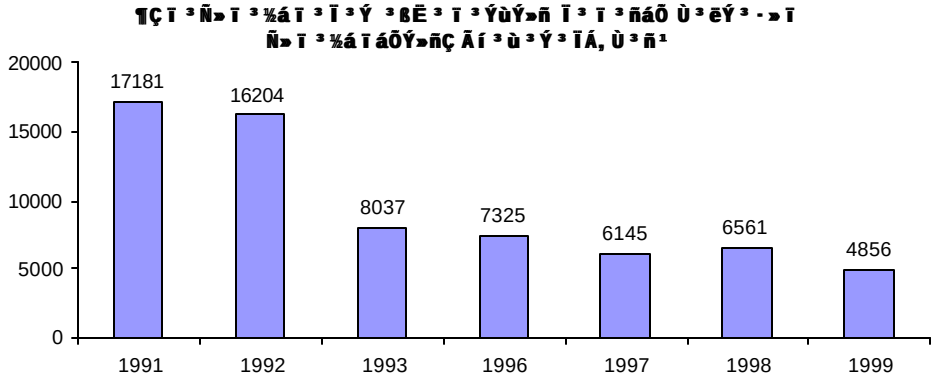

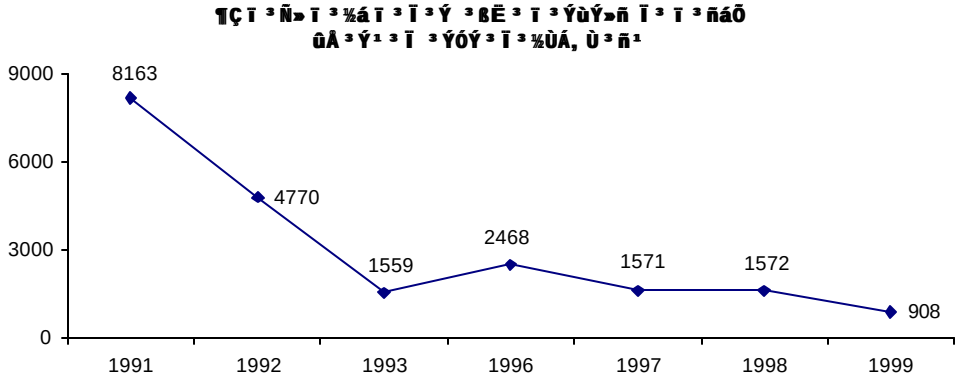

10.4. ¶Ç ï³ï»ËÝÇÏ³Ï³Ý³ßË³ï³ÝùÝ»ñÇ ýÇÝ³Ýë³íáñáõÙÁ ¨ Í³Ëë»ñÁ: ¶Çï³Ï³Ý Ñ»ï³½áïáõÃÛáõÝÝ»ñÇ ¨ Ùß³ÏáõÙÝ»ñÇ íñ³Ï³ï³ñí³Í Ý»ñùÇÝ ÁÝÃ³óÇÏ Í³Ëë»ñÁ Ï³½Ù»É »Ý 2113.1 ÙÉÝ. ¹ñ³Ù: ä»ï³Ï³Ý µÛáõç»Çó Ñ³ï Ï³ óáõÙÝ»ñÁ Ï³½Ù»É »Ý 1272.1 ÙÉÝ. ¹ñ³Ù Ï³Ù ÁÝ¹Ñ³Ýáõñ Ý»ñùÇÝ ÁÝÃ³óÇÏ Í³Ëë»ñÇ 60.2%-Á, ³ñï³µÛáõç»ï³ÛÇÝ ÙÇçáóÝ»ñÁª 84.4 ÙÉÝ.¹ñ³Ù (4.0%), å³ï íÇñ³ïáõÝ»ñÇ ÙÇçáóÝ»ñÁª 592.7 ÙÉÝ.¹ñ³Ù (28.0%), ³ñï³ë³ÑÙ³ÝÛ³Ý ÙÇçáóÝ»ñÁª 138.9 ÙÉÝ.¹ñ³Ù (6.6%), ë»÷³Ï³Ý ÙÇçáóÝ»ñÁª 31.7ÙÉÝ. ¹ñ³Ù (1.5%):

ä»ï³Ï³Ý µÛáõç»Çó ·Çïáõ ÃÛ³ÝÁ Ñ³ïÏ³óí³Í ÙÇçáóÝ»ñÝ Áëï ï³ñÇÝ»ñÇ

	1990	1991	1996	1997	1998	1999
ä»ïµÛáõç»Çó ·Çïáõ ÃÛ³ÝÁ Ñ³ïÏ³óí³Í ÙÇçáóÝ»ñÁ, %-áí ÐÜ²-Çó	0.5	0.3	0.3	0.2	0.3	0.2

¶Çï³Ï³Ý Ñ»ï³½áïáõÃÛáõÝÝ»ñÇ ¨ Ùß³ÏáõÙÝ»ñÇ íñ³Ï³ï³ñí»É ¿ 2313.3 ÙÉÝ. ¹ñ³ÙÇ Ñ³Ù³Ë³éÝ Í³Ëë, áñÇ 7.4%-Á Çñ³Ï³Ý³óí»É ¿ µÅßÏ³Ï³Ý, 51.0%-Áª ï»ËÝÇÏ³Ï³Ý, 29.2%-Áª µÝ³Ï³Ý, 7.8%-Áª ÑáõÙ³ÝÇï³ñ, 2.3-³Ï³Ý ïáÏáëª Ñ³ë³ñ³Ï³Ï³Ý ¨ ·ÛáõÕ³ïÝï»ë³Ï³Ý ·Çïáõ ÃÛáõÝÝ»ñÇ µÝ³· ³í³éÝ»ñáõÙ: